






























Results are provisional as of 16:27 on July 26, 2024

T293 U17 Boys Fleet

Sailed: 15, Discards: 2, To count: 13, Entries: 58, Scoring system: WCR Appendix A

Rank	Fleet	Division	NOC	Sainumber	Full Name	YOB	Gender	Total	Nett	R1	R2	R3	R4	R5	R6	R7	R9	R10	R11	R12	R13	R14	R15	R16
1	T293 U17 Boys		GRE	23	Panagiotis Ioannou	2009	M	81.0	18.0	2.0	2.0	1.0	(4.0)	1.0	2.0	1.0	(59.0 OCS)	1.0	1.0	1.0	1.0	1.0	1.0	3.0
2	T293 U17 Boys		GRE	30	Agapitos Michalis Stamatoulakis	2008	M	67.0	40.0	1.0	4.0	2.0	1.0	(9.0)	3.0	7.0	1.0	2.0	8.0	3.0	4.0	3.0	(18.0)	1.0
3	T293 U17 Boys		GRE	16	Pavlos Kallitsis Alagkiozian	2009	M	60.0	44.0	4.0	1.0	(7.0)	2.0	3.0	(9.0)	2.0	2.0	3.0	6.0	6.0	7.0	4.0	2.0	2.0
4	T293 U17 Boys		GRE	770	Georgios Apostolidis	2009	M	113.0	82.0	(17.0)	9.0	9.0	9.0	4.0	5.0	3.0	4.0	4.0	10.0	7.0	2.0	6.0	(14.0)	10.0
5	T293 U17 Boys		BEL	94	Julien Omev	2009	M	122.0	91.0	10.0	6.0	8.0	11.0	(16.0)	6.0	11.0	3.0	7.0	3.0	11.0	(15.0)	7.0	4.0	4.0
6	T293 U17 Boys		ITA	89	Alex Schiattino	2009	M	135.0	96.0	6.0	10.0	11.0	3.0	(23.0)	1.0	4.0	10.0	5.0	(16.0)	9.0	11.0	8.0	6.0	12.0
7	T293 U17 Boys		GRE	861	Chrysovalantis Karastamatis	2009	M	154.0	98.0	7.0	3.0	6.0	15.0	6.0	12.0	9.0	6.0	11.0	2.0	2.0	(28.0)	(28.0)	5.0	14.0
8	T293 U17 Boys		FRA	2829	Brieuc Sibé	2008	M	176.0	99.0	12.0	8.0	10.0	(59.0 DSQ)	(18.0)	7.0	5.0	5.0	6.0	4.0	4.0	8.0	16.0	3.0	11.0
9	T293 U17 Boys		HUN	173	Kristóf Jancsó	2008	M	199.0	110.0	3.0	7.0	4.0	7.0	2.0	4.0	13.0	(59.0 OCS)	21.0	24.0	(30.0 PRP)	6.0	5.0	9.0	5.0
10	T293 U17 Boys		FRA	50	Sören Nguema Essono	2009	M	228.0	136.0	13.0	5.0	3.0	5.0	7.0	8.0	(33.0)	15.0	15.0	30.0	18.0	5.0	2.0	10.0	(59.0 OCS)
11	T293 U17 Boys		ITA	212	Kristian Porcu	2008	M	223.0	143.0	11.0	15.0	(21.0)	6.0	14.0	16.0	10.0	17.0	14.0	7.0	8.0	3.0	10.0	12.0	(59.0 OCS)
12	T293 U17 Boys		TUR	1214	Kayhan Aslan	2009	M	203.0	151.0	5.0	12.0	15.0	10.0	12.0	14.0	6.0	(27.0)	20.0	18.0	10.0	9.0	12.0	8.0	(25.0)
13	T293 U17 Boys		GRE	899	Pavlos Apostolou	2008	M	248.0	163.0	8.0	23.0	13.0	13.0	8.0	(26.0)	8.0	7.0	12.0	19.0	5.0	18.0	13.0	16.0	(59.0 OCS)
14	T293 U17 Boys		ITA	9	Manfredi Giganti	2009	M	224.0	165.0	15.0	17.0	20.0	8.0	15.0	11.0	(23.0)	(36.0)	9.0	12.0	21.0	14.0	9.0	7.0	7.0
15	T293 U17 Boys		GRE	222	Filippos Manakoglou	2009	M	273.0	187.0	14.0	26.0	(59.0 DSQ)	14.0	19.0	10.0	12.0	8.0	17.0	9.0	13.0	(27.0)	18.0	19.0	8.0
16	T293 U17 Boys		BEL	83	Chepé Vansteenbrugge	2008	M	245.0	194.0	20.0	14.0	(28.0)	18.0	17.0	17.0	14.0	9.0	8.0	5.0	14.0	22.0	(23.0)	21.0	15.0
17	T293 U17 Boys		GRE	336	Anastasios Kyriazakos	2009	M	256.0	204.0	19.0	13.0	14.0	19.0	5.0	(29.0)	20.0	11.0	10.0	(23.0)	16.0	12.0	22.0	20.0	23.0
18	T293 U17 Boys		TUR	7708	Ahmet Deniz Demirel	2008	M	263.0	210.0	23.0	11.0	12.0	20.0	11.0	23.0	(25.0)	14.0	(28.0)	14.0	15.0	10.0	17.0	24.0	16.0
19	T293 U17 Boys		TUR	1025	Kuzey Eraslan	2009	M	342.0	269.0	22.0	28.0	22.0	(30.0)	24.0	25.0	15.0	26.0	13.0 RDG1:13	11.0	17.0	13.0	25.0	(43.0)	28.0
20	T293 U17 Boys		CZE	105	Tomas Reznicek	2008	M	373.0	286.0	16.0	22.0	27.0	24.0	(44.0)	31.0	32.0	(43.0)	29.0	17.0	43.0	17.0	11.0	11.0	6.0
21	T293 U17 Boys		GRE	121	Konstantinos Kagkas	2009	M	356.0	288.0	31.0	19.0	5.0	16.0	13.0	(32.0)	24.0	28.0	23.0	22.0	(36.0)	21.0	26.0	28.0	32.0
22	T293 U17 Boys		GRE	1028	Orestis Valiadis	2009	M	415.0	297.0	9.0	(59.0 OCS)	19.0	(59.0 DNC)	20.0	36.0	16.0	21.0	27.0	13.0	24.0	30.0	30.0	15.0	37.0
23	T293 U17 Boys		GRE	63	Filippos Thomazos	2009	M	419.0	301.0	39.0	31.0	16.0	12.0	10.0	30.0	21.0	19.0	18.0	21.0	26.0	(59.0 DNC)	32.0	26.0	(59.0 DNC)
24	T293 U17 Boys		HUN	272	Farkas Tófalvi	2008	M	433.0	315.0	28.0	(59.0 OCS)	31.0	(59.0 OCS)	22.0	22.0	47.0	13.0	25.0	35.0	28.0	16.0	14.0	25.0	9.0

Rank	Fleet	Division	NOC	Sailnumber	Full Name	YOB	Gender	Total	Nett	R1	R2	R3	R4	R5	R6	R7	R9	R10	R11	R12	R13	R14	R15	R16
25	T293 U17 Boys		 BEL	28	Rien Pierloot	2008	M	413.0	316.0	(38.0)	(59.0 OCS)	30.0	26.0	25.0	24.0	29.0	18.0	24.0	15.0	35.0	20.0	21.0	29.0	20.0
26	T293 U17 Boys		 EST	68	Sander Laasma	2009	M	398.0	327.0	24.0	18.0	26.0	25.0	(37.0)	18.0	31.0	24.0	31.0	(34.0)	22.0	29.0	27.0	23.0	29.0
27	T293 U17 Boys		 ESP	859	Marco Ballesteros Bartusevicius	2009	M	417.0	329.0	21.0	30.0	24.0	22.0	(49.0)	20.0	18.0	22.0	33.0	20.0	(39.0)	24.0	38.0	31.0	26.0
28	T293 U17 Boys		 TUR	5005	Ali Kerem Ertan	2008	M	445.0	346.0	37.0	25.0	17.0	21.0	31.0	(40.0)	17.0	23.0	19.0	(59.0 RET)	20.0	37.0	33.0	30.0	36.0
29	T293 U17 Boys		 GBR	413	Adam Hoey	2009	M	424.0	348.0	34.0	(38.0)	32.0	17.0	27.0	27.0	27.0	16.0	(38.0)	25.0	19.0	25.0	29.0	35.0	35.0
30	T293 U17 Boys		 GRE	229	Dimitrios Georgatos	2010	M	447.0	348.0	30.0	16.0	18.0	27.0	21.0	35.0	22.0	29.0	16.0	27.0	37.0	33.0	(40.0)	37.0	(59.0 OCS)
31	T293 U17 Boys		 ITA	91	Massimo Pirozzi	2008	M	459.0	355.0	25.0	24.0	23.0	(59.0 OCS)	36.0	15.0	(45.0)	39.0	36.0	26.0	29.0	36.0	15.0	27.0	24.0
32	T293 U17 Boys		 CZE	66	Marek Krenek	2010	M	444.0	366.0	26.0	(37.0)	34.0	29.0	29.0	28.0	35.0	33.0	30.0	37.0	25.0	(41.0)	19.0	22.0	19.0
33	T293 U17 Boys		 PER	35	Bruno Mariano Mendoza Orihuela	2009	M	456.0	371.0	18.0	33.0	36.0	31.0	40.0	19.0	37.0	32.0	40.0	(42.0)	31.0	(43.0)	24.0	13.0	17.0
34	T293 U17 Boys		 BEL	33	Briek De Visschere	2009	M	456.3	371.3	(42.0)	32.0	(43.0)	40.0	30.0	21.0	26.0	31.0	22.0	32.3 RDG1:13	34.0	34.0	31.0	17.0	21.0
35	T293 U17 Boys		 ITA	129	Tommaso Verticchio	2009	M	500.0	411.0	35.0	29.0	29.0	32.0	41.0	13.0	30.0	34.0	(45.0)	(44.0)	42.0	35.0	37.0	36.0	18.0
36	T293 U17 Boys		 HUN	259	Vince Lehoczki	2008	M	507.0	417.0	41.0	21.0	(44.0)	42.0	38.0	(46.0)	19.0	25.0	32.0	31.0	38.0	19.0	34.0	39.0	38.0
37	T293 U17 Boys		 FRA	235	Elliott Olier	2009	M	510.0	420.0	32.0	20.0	37.0	(49.0)	34.0	(41.0)	38.0	38.0	37.0	33.0	32.0	26.0	39.0	41.0	13.0
38	T293 U17 Boys		 CZE	134	Štěpán Loužek	2008	M	544.0	432.0	(53.0)	42.0	38.0	36.0	32.0	33.0	28.0	12.0	26.0	(59.0 DNC)	23.0	23.0	44.0	53.0	42.0
39	T293 U17 Boys		 GER	350	Philipp Köhlert	2009	M	583.0	465.0	33.0	50.0	(59.0 RET)	23.0	26.0	34.0	41.0	(59.0 DNC)	42.0	28.0	27.0	39.0	45.0	44.0	33.0
40	T293 U17 Boys		 HUN	650	András Ruszty	2008	M	583.0	482.0	29.0	40.0	35.0	35.0	28.0	38.0	46.0	41.0	(50.0)	46.0	46.0	42.0	(51.0)	34.0	22.0
41	T293 U17 Boys		 PER	27	Augusto Gamarra	2008	M	597.0	489.0	27.0	27.0	42.0	39.0	42.0	(49.0)	42.0	40.0	34.0	29.0	33.0	38.0	48.0	48.0	(59.0 OCS)
42	T293 U17 Boys		 ITA	356	Stefano Chirivino	2010	M	589.0	491.0	(50.0)	34.0	25.0	28.0	45.0	37.0	43.0	44.0	35.0	(48.0)	41.0	47.0	35.0	33.0	44.0
43	T293 U17 Boys		 HUN	255	Csaba Mate	2009	M	597.0	500.0	36.0	43.0	(49.0)	34.0	35.0	44.0	(48.0)	45.0	39.0	43.0	45.0	31.0	36.0	38.0	31.0
44	T293 U17 Boys		 GBR	971	William Heath	2009	M	624.0	513.0	46.0	35.0	33.0	(59.0 OCS)	39.0	39.0	40.0	37.0	41.0	39.0	40.0	40.0	43.0	(52.0)	41.0
45	T293 U17 Boys		 ITA	121	Alessandro Rampolla	2008	M	642.0	529.0	52.0	53.0	45.0	38.0	33.0	(56.0)	34.0	20.0	47.0	32.0	30.0	46.0	53.0	(57.0)	46.0
46	T293 U17 Boys		 EST	120	Karl Kristofer Sillaorg	2009	M	668.0	558.0	44.0	46.0	(53.0)	43.0	(57.0)	45.0	39.0	35.0	46.0	40.0	44.0	50.0	49.0	50.0	27.0
47	T293 U17 Boys		 ITA	257	Guglielmo Duranti	2008	M	677.0	559.0	48.0	47.0	40.0	33.0	43.0	51.0	(59.0 DNF)	(59.0 DNC)	53.0	41.0	48.0	48.0	41.0	32.0	34.0
48	T293 U17 Boys		 HUN	707	Áron Szóvényi-Lux	2009	M	702.0	584.0	43.0	36.0	39.0	47.0	50.0	54.0	(59.0 DNC)	(59.0 DNC)	49.0	47.0	54.0	32.0	42.0	51.0	40.0
49	T293 U17 Boys		 EST	243	Penerit Lainemurd	2009	M	694.0	586.0	49.0	41.0	51.0	46.0	47.0	43.0	44.0	30.0	44.0	49.0	50.0	(52.0)	(56.0)	47.0	45.0
50	T293 U17 Boys		 HUN	945	Péter Bató	2008	M	704.0	588.0	47.0	45.0	41.0	48.0	56.0	(57.0)	53.0	(59.0 DNF)	55.0	51.0	51.0	49.0	20.0	42.0	30.0
51	T293 U17 Boys		 GBR	3446	Tom Freeman	2009	M	717.0	599.0	40.0	48.0	46.0	41.0	46.0	47.0	49.0	46.0	(59.0 RET)	50.0	47.0	(59.0 DNC)	46.0	45.0	48.0
52	T293 U17 Boys		 GRE	26	Loukas-Nikolaos Lagoudis	2008	M	716.0	600.0	(57.0)	54.0	47.0	37.0	48.0	42.0	51.0	47.0	43.0	45.0	(59.0 RET)	44.0	54.0	49.0	39.0
53	T293 U17 Boys		 CZE	785	Jan Verl	2009	M	728.0	616.0	(56.0)	51.0	55.0	51.0	51.0	50.0	36.0	42.0	51.0	38.0	49.0	45.0	47.0	(56.0)	50.0

Rank	Fleet	Division	NOC	Sailnumber	Full Name	YOB	Gender	Total	Nett	R1	R2	R3	R4	R5	R6	R7	R9	R10	R11	R12	R13	R14	R15	R16
54	T293 U17 Boys		<input type="checkbox"/> HUN	8	Andras Partos	2009	M	768.0	651.0	(58.0)	44.0	50.0	45.0	54.0	55.0	52.0	(59.0 DNF)	52.0	52.0	52.0	51.0	55.0	40.0	49.0
55	T293 U17 Boys		<input type="checkbox"/> HUN	323	Gusztav Peter Szendefy	2009	M	783.0	665.0	45.0	39.0	54.0	52.0	52.0	53.0	(59.0 DNC)	(59.0 DNC)	54.0	59.0 DNC	59.0 DNC	59.0 DNC	50.0	46.0	43.0
56	T293 U17 Boys		<input type="checkbox"/> GRE	67	Georgios Douvis	2008	M	802.0	685.0	55.0	55.0	52.0	44.0	53.0	(58.0)	50.0	(59.0 DNC)	48.0	53.0	53.0	54.0	58.0	58.0	52.0
57	T293 U17 Boys		<input type="checkbox"/> ITA	352	Andrea Filosto	2008	M	807.0	689.0	54.0	52.0	48.0	50.0	55.0	48.0	(59.0 DNC)	(59.0 DNC)	56.0	54.0	59.0 RET	59.0 DNC	52.0	55.0	47.0
58	T293 U17 Boys		<input type="checkbox"/> GRE	55	Antonios Vidakis	2008	M	823.0	705.0	51.0	49.0	56.0	53.0	58.0	52.0	(59.0 DNC)	(59.0 DNC)	57.0	55.0	59.0 DNC	53.0	57.0	54.0	51.0